

Corporate Identity Guidelines

First edition - January 2001

### Who we are

HERO is the new website for higher education in the United Kingdom.

HERO aims to be the first port of call for all enquiries about higher education in the UK. It will provide an up-to-date, accurate, and informative database of links to all the key higher education websites on the Internet. With information on HE opportunities, institutions and organisations across the UK, HERO will be an invaluable resource for students, researchers, HE professionals and the business community.

## The HERO Corporate Identity

The HERO corporate identity has been designed to create a strong visual focus from which to communicate our brand. These guidelines are intended to help you by providing a basic set of parameters for applying the corporate identity to any visual materials.



### Contents

- 4 The Principal Logo Minimum Exclusion
- 5 Minimum Size
  - The Strapline
- 6 Using the Strapline
  - stationery
  - press release
- 7 general use
- 8 general use (continued)
  - exhibitions/posters
- 9 Corporate Colours
- 10 Using the Corporate Colours
- II Incorrect Usage
- 12 Corporate Typefaces
- 13 The Watermark
- 14 Web banners
- 15 Contacts

## The Principal Logo

In the guidelines we talk about the principal logo and "the strapline". Until our audience become more familiar with the HERO brand we will be using a strapline with the principal logo (see page 5 & 6).



### Minimum Exclusion

We want to ensure that our logo always looks clear and distinctive. By following the proportional system detailed below, this "minimum exclusion zone" can be applied to any size logo. Please note that this is a minimum zone and if possible more space should be allocated.



### Minimum Size

To ensure quality reproduction do not use the logo smaller than 25 mm. This size is intended as a guide for conventional printing. Please check with your supplier if you are using any other applications or materials (e.g. screenprinting, embossing) - you may need to use the logo larger than this to guarantee successful reproduction.



# The Strapline

At this stage in the identity process the "principal logo" is always to be used in conjunction with the strapline. A vector artwork has been created to avoid problems with fonts and ensure that the strapline always appears on two lines in this way.

> Higher Education & Research Opportunities in the United Kingdom

## Using the Strapline

On the following pages we have illustrated how the "principal logo" and strapline should be used together. The examples shown cover a variety of uses which will be appropriate for most applications.

## Option | stationery

This layout is to be used for stationery items, invoices, faxes, memos etc



Higher Education & Research Opportunities in the United Kingdom

## Option 2 press release/promotional stationery

This example shows an alternative application which we have used for our press release headed paper. This illustrates how the logo could be reversed out of a band for similar applications.



## Press Release

Higher Education & Research Opportunities in the United Kingdom

## Option 3 general use

The versions of the logo below are intended for general use not covered in any of the other options in this section. Wherever possible a horizontal version of the logo must be used unless the format of the application will not support this, in which case the alternative, "stacked" version can be used.

### Horizontal (version 1)

This layout can be used in order to keep the size of the strapline to a minimum in comparison to the HERO logotype. Please make sure the strapline is readable.



### Horizontal (version 2)

When using the logo at smaller sizes we want to ensure that you can read the strapline. Therefore we have designed this horizontal version which will ensure the type is readable at smaller sizes. However, depending on the application, as long as the type is readable you can also use version I above.





### Option 3 general use - continued

### Stacked





# Option 4 exhibitions/posters/signage

This "exhibition stacked" version of the logo and strapline has been designed to use as an alternative to the horizontal version in Option 3 overleaf. It is intended only for applications such as exhibition panels, posters and signage.

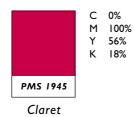


## Corporate Colours

We have categorised our corporate colours as "principal", "secondary" and "complimentary". This colour scheme will provide you with a distinctive and flexible palette with which to convey our identity.

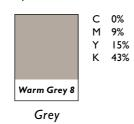
The colours below have been specified for print and screen. In all other applications, such as signage and livery, the closest possible colour match to the Pantone colour should be sought.

### Principal



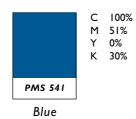


### Secondary



Higher Education & Research Opportunities in the United Kingdom

### Complimentary



This colour has been selected to extend the palette for such applications as exhibition panels, promotional material and the website. It is not to be used on stationery items and press release paper.

### Screen

Claret		Grey	Blue
R	153	R 200	R 0
G	0	G 200	G 51
В	0	B 200	B 102

## Guide to using the corporate colours

The examples below will provide a guide to using the corporate colours with the logo and strapline.



"Principal Logo" PMS 1945 "Strapline" PMS Warm Grey 8



Logo and strapline prints PMS 1945 for applications where only spot colour is available



Logo and strapline prints black



Logo reversed out of black



Logo reversed out of PMS 1945



Logo reversed out of PMS Warm Grey 8



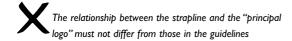
Do not reverse the logo out of PMS 541

## Incorrect usage

We have developed these guidelines in order to maintain a unified and cohesive appearance. By avoiding some of the simple mistakes shown below you can help ensure the consistency and integrity of our identity.

Higher Education & Research Opportunities in the United Kingdom





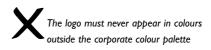




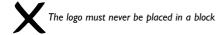
Higher Education & Research Opportunities in the United Kingdom













The logo must never be placed on a background which obscures the logo

## Corporate Typefaces

#### Print

### Gill Sans (Adobe)

## **ABCDEFGHIJKLMNOPQRSTUVWXYZ** abcdefghijklmnopqrstuvwxyz 0123456789

#### Light

Perfectos veteresque referri debet an inter vilis atque novos? Excludat iurgia finis. Est vetus atque probus, centum qui perficit annos. Quid, qui deperiit minor uno mense vel anno, inter quos referendus erit? Veteresne poetas, an quos et praesens.

#### Regular

Perfectos veteresque referri debet an inter vilis atque novos? Excludat iurgia finis. Est vetus atque probus, centum qui perficit annos. Quid, qui deperiit minor uno mense vel anno, inter quos referendus erit? Veteresne poetas, an quos et praesens.

Perfectos veteresque referri debet an inter vilis atque novos? Excludat iurgia finis. Est vetus atque probus, centum qui perficit annos. Quid, qui deperiit minor uno mense vel anno, inter quos referendus erit? Veteresne poetas, an quos et praesens.

#### Light Italic

Perfectos veteresque referri debet an inter vilis atque novos? Excludat iurgia finis. Est vetus atque probus, centum qui perficit annos. Quid, qui deperiit minor uno mense vel anno, inter quos referendus erit? Veteresne poetas, an quos et praesens.

#### Regular Italic

Perfectos veteresque referri debet an inter vilis atque novos? Excludat iurgia finis. Est vetus atque probus, centum qui perficit annos. Quid, qui deperiit minor uno mense vel anno, inter quos referendus erit? Veteresne poetas, an quos et praesens.

#### **Bold Italic**

Perfectos veteresque referri debet an inter vilis atque novos? Excludat iurgia finis. Est vetus atque probus, centum qui perficit annos. Quid, qui deperiit minor uno mense vel anno, inter quos referendus erit? Veteresne poetas, an quos et praesens.

### Screen

#### Verdana

## ABCDEFGHIJKLMNOPQRSTUVWXYZ abcdefghijklmnopqrstuvwxyz 0123456789

#### Regular

Perfectos veteresque referri debet an inter vilis atque novos? Excludat iurgia finis. Est vetus atque probus, centum qui perficit annos. Quid, qui deperiit minor uno mense vel anno, inter quos referendus erit? Veteresne poetas, an quos et praesens.


### Screen Graphics

Use Gill Sans for any words which are used as buttons or graphics on screen.

### Watermark


The watermark can be used to compliment the identity in applications such as brochures and promotional literature. It is intended to support the identity without over-shadowing it. The watermark picks out the curves of the letter R as it sweeps underneath the letter O. The letter O represents the portal and the curve of the R conveys the idea of support. The logo must not be positioned over the watermark.

Below are some examples of how you might use the watermark. There are no restrictions on the colour of the watermark, however, please ensure that the overall design and colour palette is consistent with our identity.









### Web banners

The web banners have been created to let you endorse and link to the HERO site from your own web pages. There are several different types of badge to let you choose the one most appropriate for the style of your site. Most of the badges have an animated and static version, the filenames and sizes of these are listed underneath each of the images below. To prevent the images appearing crowded on your pages, please ensure that there is a minimum space between the badge and any other design element or text nearby. The recommended minimum space is listed by each image.

These banners can be downloaded at http://www.hero.ac.uk/banners

#### **Full banner**



Minimum space: 20 pixels

fullbanner\_noloop.gif fullbanner\_noanim.gif

8.78kb animates once 3.92kb static

#### Half banner



234 pixels wide, 60 pixels high Minimum space: 15 pixels

halfbanner.gif cyclic animation 6.69kb halfbanner\_noloop.gif animates once 6.69kb halfbanner\_noanim.gif static 1.85kb

#### Micro button



88 pixels wide, 31 pixels high Minimum space: 10 pixels

cyclic animation 2.77kb microbutton.gif 2.77kb microbutton\_noloop.gif animates once 0.84kb microbutton\_noanim.gif static

#### Plain logo - portrait



45 pixels wide, 59 pixels high Minimum space: 10 pixels plainlogo\_portrait.gif static 0.86kb

#### Plain logo - landscape



64 pixels wide, 29 pixels high Minimum space: 10 pixels plainlogo\_landscape.gif static 0.58kb

### Contacts

Laurence Bresh Marketing Manager EPIC GROUP PLC 52 Old Steine Brighton BNI INH

t: +44 (0) 1273 728686 f: +44 (0) 1273 821567 e: mailto:laurence@epic.co.uk w: http://www.epic.co.uk

HERO Ltd Room 206, 2nd Floor Technopole Kings Manor Newcastle-upon-Tyne NEI 6PA

t: +44 (0) 191 227 3549 f: +44 (0) 191 227 4768 e: hero@hero.ac.uk w: http://www.hero.ac.uk

Written by Lime Marketing and Epic Group plc. Designed by Lime Marketing First Edition - January 2001